

Journal of Pharmaceutical Research International

33(60B): 325-333, 2021; Article no.JPRI.80516

ISSN: 2456-9119

(Past name: British Journal of Pharmaceutical Research, Past ISSN: 2231-2919,

NLM ID: 101631759)

Comparison of Effect of *Phyllanthus emblica* (Indian Gooseberry) with and without Honey on Hemoglobin, RBC and PCV among Adolescents

M. Kamalli a[≡], R. Priyadharshini bo^{*} and Palati Sinduja bo

^a Department of Pathology, Saveetha Dental College and Hospitals, Saveetha Institute of Medical and Technical Sciences, Chennai-600077, Tamil Nadu, India.

Authors' contributions

This work was carried out in collaboration among all authors. All authors read and approved the final manuscript.

Article Information

DOI: 10.9734/JPRI/2021/v33i60B34623

Open Peer Review History:

This journal follows the Advanced Open Peer Review policy. Identity of the Reviewers, Editor(s) and additional Reviewers, peer review comments, different versions of the manuscript, comments of the editors, etc are available here:

https://www.sdiarticle5.com/review-history/80516

Original Research Article

Received 15 October 2021 Accepted 20 December 2021 Published 21 December 2021

ABSTRACT

Introduction: *Phyllanthus emblica* commonly known by names such as Indian gooseberry, amla belongs to the Phyllanthaceae. The plant is used as a medicine and tonic which is highly nutritious and forms an important dietary source of vitamin C and amino acids. Honey is rich in iron which helps in boosting the hemoglobin content in blood by increasing their synthesis. Complete blood count (CBC) is an array of tests to evaluate the cells in the blood which are the red blood cells, white blood cells, platelets.

Aim: The aim of the study is to compare the effect of *Phyllanthus emblica* (Indian Gooseberry) with and without honey on hemoglobin, RBC (Red Blood Cell) and PCV (Packed cell volume) among adolescents.

Materials and Methods: Ten adolescents including both male and female were selected as subjects for the study. The first group of subjects were categorised to consume gooseberry alone and the second group of subjects were categorised to consume gooseberry along with honey. After 15 days, CBC was taken for the subjects of both groups to analyse the results. Independent 't' test was applied to evaluate the significance of clinical trials performed in two groups.

^b Department of Pathology, Saveetha Dental College, Saveetha Institute of Medical and Technical Sciences, Chennai-600077, Tamil Nadu, India.

[■] Graduate;

^ω Dr., Assistant Professor;

^{*}Corresponding author: E-mail: priyadharshinir.sdc@saveetha.com;

Results and Discussion: The participant history included fatigueness, pallor, menstrual history, blood pressure, pulse. There is an increase in the mean value of Hb (Hemoglobin), RBC (Red Blood Cell), HCT (Hematocrit), MCV (Mean corpuscular volume), MCH (Mean corpuscular hemoglobin) and RDW (Red cell distribution width). Independent statistical analysis showed that p value is not significant as all the values are not <0.05.

Conclusion: The present study concludes that gooseberry with honey supplementation has shown better results than gooseberry supplementation but it is not statistically significant. It is evident that gooseberry has nutritive and restorative properties. Daily use of gooseberries is safe and can show more significant increase in counts of RBC, Hb in longer duration.

Keywords: Gooseberry; honey; innovative technique; adolescents; RBC; Hb.

1. INTRODUCTION

Phyllanthus emblica commonly known by names such as Indian gooseberry, amla belongs to the Phyllanthaceae. The plant is used as a medicine and tonic which is highly nutritious and forms an important dietary source of vitamin C and amino acids. It is reported to be chemotherapeutic and possess free scavenging activity [1]. Amla is a potent rejuvenator and immunomodulatory and found to enhance digestion, treat constipation, reduce fever and cough, and used for various other ailments [2]. Honey is a sweet, viscous substance made by honeybees. Honey is used worldwide commercially and for consumption. The main uses of honey are for cooking and as a sweetener in some beverages. Honey acts as an antioxidant, antifungal and antibacterial agent. It aids in wound healing, digestive problems and acts as a phytonutrient powerhouse. Honey is rich in iron which helps in boosting the haemoglobin content in blood by increasing their synthesis. It acts as one of the most valuable and best nutrition supplements [3]. It is finding its place in modern medicine due to its easy availability and high nutritious value [4].

Complete blood count (CBC) is an array of tests to evaluate the cells in the blood which are the red blood cells, white blood cells and platelets. It is a test which helps to evaluate the overall health of a person and useful for the detection of many diseases and metabolic conditions. It is used for screening diseases and also monitors the status of the disease [5-7]. Normal RBC count is between 4.5 to 5.5 million/mm³. Normal WBC count is 4000 to 11000 cells/mm. Normal platelet count is 1.5-4.5 lakhs/mm³. Hemoglobin is a conjugated protein present in the blood that possesses oxygen carrying capacity. It plays an important role in maintaining the red colour of the blood. Normal Hb count is 14-17 g/dl for males and 12-14 g/dl for females. Variation in Hb occurs due to various etiological factors.

In case of any shift or decrease in count of blood cells, it can cause various disorders amongst which most common is anaemia. Anaemia is a pathological condition in which there is an decrease in the number of red blood cells or their oxygen carrying capacity. Iron deficiency anaemia occurs due to imbalance in iron content or inability of the erythrocytes to utilize or metabolize iron [8]. This condition shows high variation with age, sex and several other factors. Fatigue, weakness, dizziness and drowsiness constitute the symptoms of its severe form. Pregnant women and children are more vulnerable to this condition. Anaemia is classified based on different factors such as morphology, genetic factors, deficiencies etc. Our team has knowledge extensive and experience that has translate into high quality publications [9,10-23,24-28]. The aim of this study is to compare the effect of Phyllanthus emblica (Indian Gooseberry) with and without honey on hemoglobin, RBC and PCV among adolescents.

2. MATERIALS AND METHODS

The present prospective study included ten adolescents both male and female were selected as study subjects from Saveetha dental college and hospitals, Chennai. The subjects of the study were divided into two equal groups each containing five members. The first group of subjects were categorised consume gooseberry alone and the second group of were categorised subjects to consume gooseberry along with honey.

The informed consent explained in detail about the purpose of the study and consisted of all clarifications for the questions and queries by the subjects about their personal and health information. The study included adolescents of both genders who are within the age group of 18-20 years. The study excluded adolescents with a

profile of long term medication, systemic diseases also with limited sample size, lesser duration of supplementation and follow up of time of consumption was not feasible. Adolescents (five participants) with normal complete blood count (CBC) were taken as control group. Validation of the study was done by Guide, Principal instructor and Expert pathologist.

The demographic data including age, gender, blood pressure, pulse rate and general and systemic health history were collected from the subjects. Complete blood count (CBC) was taken for the subjects before supplementation and the results were recorded. Gooseberries were cut into fine pieces. One portion of the diced gooseberries were mixed with two tablespoons of honey. Two tablespoons of diced gooseberries were given to the first group. Two tablespoons of diced gooseberries mixed along with honey were given to the second group.

This pattern was followed for about fifteen days. After fifteen days, CBC was taken for the subjects who were supplemented with gooseberries with and without honey to analyse the results. The blood results were segregated

and tabulated in google spreadsheets. The data was statistically analysed using SPSS software. Independent 't' test was applied to evaluate the significance of clinical trials performed in study and control groups.

3. RESULTS

In the present study, the parameters such as Hb, RBC, HCT, MCV, MCH, RDW were taken to analyse the effect of gooseberry and gooseberry with honey among the participants. The p value of the parameters were calculated using SPSS software and tabulated (Table 1). The mean values of parameters of the present study were compared with few previous studies (Table 2). The independent 't' test values Hb, RBC, HCT after supplementation of gooseberry without and gooseberry with honey were compared and depicted in the form of a bar graph were the mean value of RBC and HCT is found to be greater with consumption of gooseberry with honey than gooseberry with 5.26 and 42.16 respectively. P value for Hb is 0.448 (>0.05), RBC is 0.156(<0.05) and HCT is 0.245 (>0.05) and is statistically insignificant (Fig. 1).

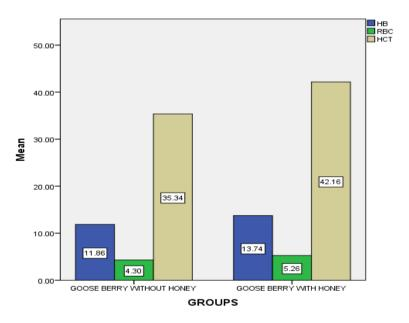


Fig. 1. Bar graph depicts the independent 't' test values Hb, RBC, HCT after supplementation of gooseberry without honey and gooseberry with honey. Blue colour denotes Hb, green colour denotes RBC and beige colour depicts HCT. In comparison, the mean value of Hb is found to be 13.74 in participants who consumed gooseberry with honey which is greater than the mean value 11.86 in participants who consumed gooseberry alone. The mean value of RBC and HCT is found to be greater with consumption of gooseberry with honey than gooseberry with 5.26 and 42.16 respectively. P value for Hb is 0.448 (>0.05), for RBC is 0.156(<0.05) and HCT is 0.245 (>0.05)

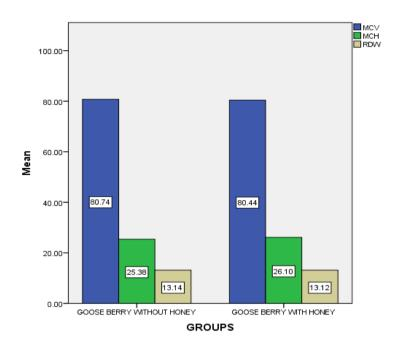


Fig. 2. Bar graph depicts the independent 't' test values MCV, MCH, RDW after supplementation of gooseberry without honey and gooseberry with honey. Blue colour denotes MCV, green colour denotes MCH and beige colour depicts RDW. In comparison, the mean value of MCV is found to be 80.74 in participants who consumed gooseberry which is greater than the mean value 80.44 in participants who consumed gooseberry with honey. The mean value of MCH is found to be greater with consumption of gooseberry with honey than gooseberry. RDW mean value is 13.14 in participants who consumed gooseberry alone and 13.12 in participants who consumed gooseberry with honey. P value for MCV is 0.561 (>0.05), MCH is 0.213 (>0.05) and RDW is 0.096 (>0.05)

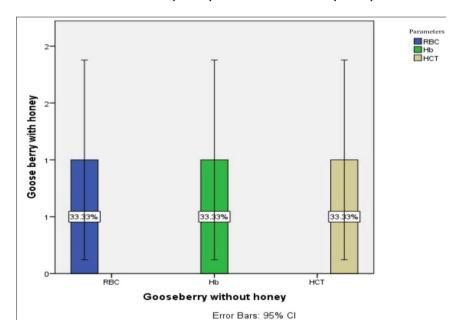


Fig. 3. Bar graph depicts the independent 't' test values with error bars of RBC, Hb, HCT after supplementation of gooseberry without honey and gooseberry with honey. Blue colour denotes RBC, green colour denotes Hb and beige colour depicts HCT

Table 1. Table showing the p values of the parameters

Parameters	P-value	
Hb (g/dl)	0.448	
RBC (10^6/ul)	0.156	
HCT (%)	0.245	
MCV (fL)	0.561	
MCH (pg)	0.213	
Rdw(%)	0.096	

Table 2.Table showing the comparison of mean values of parameters of different studies with the present study

Parameters (Mean	Mahendra Parkash Kapoor	Shaizi Layeeq et al., 2015	Tareq Khalaf Hasan	Our study
values/Authors)	et al., 2020		Aljumaily et al., 2019	
Hb (g/dl)	14.4 ± 0.41	10.6 ± 0.72	10.69 ± 0.38	12.8 ± 3.82
RBC (10^6/UL)	4.6 ± 12.8	4.5 ± 0.47	2.75 ± 0.15	4.78 ± 1.56
HCT (%)	44.6 ± 1.20	33.7 ± 1.98	27.74 ± 0.81	38.75 ± 10.76
MCV (fL)	91.7 ± 0.98	23.67 ± 1.85	39.02 ± 1.75	80.59 ± 7.34
MCH (pg)	29.9 ± 0.36	75.23 ± 4.54	101.64 ± 7.33	25.74 ± 1.8
Rdw(%)	-	-	-	13.13 ± 0.74
P-value	P<0.05	P<0.05	p>0.05	p>0.05

The independent 't' test values MCV, MCH, RDW after supplementation of gooseberry without honey and gooseberry with honey were compared and depicted in the form of a bar graph were, the mean value of MCV is found to be 80.74 in participants who consumed gooseberry which is greater than the mean value 80.44 in participants who consumed gooseberry with honey. The mean value of MCH is found to be greater with consumption of gooseberry with honey than gooseberry. RDW mean value is 13.14 in participants who consumed gooseberry alone and 13.12 in participants who consumed gooseberry with honey. P value for MCV is 0.561 (>0.05), MCH is 0.213 (>0.05) and RDW is 0.096 (>0.05) and is statistically insignificant (Fig. 2). Independent t test with error bars are represented in the form of bar graph with a error of 33.33% (Fig. 3).

4. DISCUSSION

In general, there is a correlation between the menstrual history of women and anaemia. Irregular periods can act as a parameter for identifying a woman with anaemia [29]. Age and gender play a major role in influencing certain factors. In the study by Gerardo et al., majority females specifically older adults, there was high prevalence of anaemia [30-32]. In a study by Mirza et al, the dependence on gender was lesser but age dependence was higher where older adults and young children had anaemia because they are prone age groups due to nutritional status [33]. In this participants were all the students and majority of the populations were females.

Only gooseberry supplementation was given to the first group of participants. Study by Resmi et al., Amla was effective in increasing the level of Hb in adolescent females having Iron deficiency anaemia [34]. In an opposing study by Aslin et al., effectiveness of amla juice on hemoglobin levels was shown but it was suggested that it can be supplemented with other sources for better results [35]. In this study, there is an increase in the levels of Hb, RBC, PCV among the participants.

Gooseberry along with honey was given as supplementation to the second group of participants. Study by Joncy et al., were amla juice with honey showed positive results with significant increase in counts of RBC, Hb where the supplementation was given for 21

consecutive days [36]. In this study, there was an increase in the parameters.

The comparison of mean values of parameters of different studies with the present study is shown in Table 2. In the study by Mahendra Parkesh Kapoor et al., [37] the Hb mean value was 14.4 ± 0.41 which is higher than the mean value of the present study whose Hb value is 12.8±3.82. In the previous study by Tareq Khalaf Hasan Aljumaily et al., [38] the mean value of RBC is least with 2.75±0.15 whereas in the present study the mean value of RBC is highest with 4.78±1.56. The Hematocrit value is highest with 44.6 ± 1.20 in the study by Mahendra Parkash Kapoor et al., [37] but in the present study the hematocrit mean value is 38.75±10.76 which is comparatively lesser than the previous study.

In the study by Shaizi Layeeq et al., [39] 23.67±1.85 is the mean MCV value which is least when compared to the mean value of MCV of the present study. The mean value of MCH is highest in the study by Tareq Khalaf Hasan Aljumaily et al., [38] but in the present study the mean value is comparatively less. The RDW value is not taken as a parameter in the previous studies. In the present study, RDW mean value is determined as it is a hematopoietic stimulant.

The present study has very limited population and the duration of supplementation was very less and it can be overcome by including more sample population and increasing the duration of supplementation in the future.

5. CONCLUSION

The present study concludes that gooseberry with honey supplementation has shown better results than gooseberry supplementation but it is not statistically significant. On comparison with the control group, there was a significant difference in all the parameters measured for the participants who had supplementation with gooseberry. It is evident that gooseberry has nutritive and restorative properties. Daily use of gooseberries is safe and can show more significant increase in counts of RBC, Hb in longer duration.

ETHICAL APPROVAL AND CONSENT

Randomized open label trial sampling was done with the approval from the Institutional

Human Ethics Committee of Saveetha University (IHEC/SDC/BDS/1907/01). An informed consent regarding the study was taken from the subjects before starting the clinical trial.

ACKNOWLEDGEMENTS

We would like to thank Saveetha Dental College and Hospitals, Saveetha Institute of Medical and Technical Sciences, Saveetha University for providing us support to conduct the study.

COMPETING INTERESTS

Authors have declared that no competing interests exist.

REFERENCES

- 1. Baliga MS, Dsouza JJ. Amla (Emblica officinalis Gaertn), a wonder berry in the treatment and prevention of cancer. Eur J Cancer Prev. 2011;20(3):225–39.
- Zhao T, Sun Q, Marques M, Witcher M. Anticancer Properties of *Phyllanthus emblica* (Indian Gooseberry). Oxidative Medicine and Cellular Longevity. 2015; 2015:1–7.
- Farkhondeh T, Kianmehr M, Kazemi T, Samarghandian S, Khazdair MR. Toxicity effects of Nerium oleander, basic and clinical evidence: A comprehensive review. Human & Experimental Toxicology. 2020; 39(6):773–84.
- 4. Eteraf-Oskouei T, Najafi M, Gharehbagheri A. Natural honey: A new and potent antiangiogenic agent in the air-pouch model of inflammation. Drug Research. 2013; 64(10):530–6.
- Roussel C, Monnier S, Dussiot M, Farcy E, Hermine O, Van Kim CL, et al. Fluorescence exclusion: A simple method to assess projected surface, volume and morphology of red blood cells stored in blood bank. Frontiers in Medicine. 2018; 5(3):1309–14.
- 6. Preethikaa S, Brundha MP. Awareness of diabetes mellitus among general population. Research Journal of Pharmacy and Technology. 2018;11(5):1825–9.
- Brundha MP, Pathmashri VP, Sundari S. Quantitative changes of red blood cells in cancer patients under palliative radiotherapy-A retrospective study. Research

- Journal of Pharmacy and Technology. 2019:12(2):687–92.
- 8. Vabushana VJ, Sinduja P, Priyadharshini R. Comparison of Hemoglobin (Hb) and Hematocrit (HCT) Value in Normal and Cancer Patients- An In-vitro Study. Journal of Pharmaceutical Research International, 2021;33(59B):113-119.
 - DOI: 10.9734/jpri/2021/v33i59B34359
- Anita R, Paramasivam A, Priyadharsini JV, Chitra S. The m6A readers YTHDF1 and YTHDF3 aberrations associated with metastasis and predict poor prognosis in breast cancer patients. Am J Cancer Res. 2020;10(8):2546–54.
- Jayaseelan VP, Paramasivam A. Emerging role of NET inhibitors in cardiovascular diseases. Hypertens Res. 2020;43(12): 1459–61.
- Sivakumar S, SmilineGirija AS, VijayashreePriyadharsini J. Evaluation of the inhibitory effect of caffeic acid and gallic acid on tetR and tetM efflux pumps mediating tetracycline resistance in Streptococcus sp., using computational approach. Journal of King Saud University - Science. 2020;32(1):904–9.
- SmilineGirija AS. Delineating the Immuno-Dominant Antigenic Vaccine Peptides Against gacS-Sensor Kinase in Acinetobacter baumannii: An in silico Investigational Approach. Front Microbiol. 2020;11:2078.
- IswaryaJaisankar A, SmilineGirija AS, Gunasekaran S, VijayashreePriyadharsini J. Molecular characterisation of csgA gene among ESBL strains of A. baumannii and targeting with essential oil compounds from Azadirachta indica. Journal of King Saud University - Science. 2020;32(8): 3380-7.
- Girija ASS. Fox3+ CD25+ CD4+ Tregulatory cells may transform the nCoV's final destiny to CNS! J Med Virol [Internet]; 2020.
 - Available:http://dx.doi.org/10.1002/jmv.264 82
- Jayaseelan VP, Ramesh A, Arumugam P. Breast cancer and DDT: Putative interactions, associated gene alterations, and molecular pathways. Environ Sci Pollut Res Int. 2021;28(21):27162–73.
- 16. Arumugam P, George R, Jayaseelan VP. Aberrations of m6A regulators are associated with tumorigenesis and metastasis in head and neck squamous

- cell carcinoma. Arch Oral Biol. 2021;122: 105030.
- 17. Kumar SP, Girija ASS, Priyadharsini JV. Targeting NM23-H1-mediated inhibition of tumour metastasis in viral hepatitis with bioactive compounds from Ganoderma computational lucidum: Α studv. pharmaceutical-sciences [Internet]. 2020; 82(2). Available:https://www.ijpsonline.com/article s/targeting-nm23h1mediated-inhibition-oftumour-metastasis-in-viral-hepatitis-withbioactive-compounds-from-ganodermalucidum-a-comp-3883.html
- Girija SA, Priyadharsini JV, Paramasivam A. Prevalence of carbapenem-hydrolyzing OXA-type β-lactamases among Acinetobacter baumannii in patients with severe urinary tract infection. Acta Microbiol Immunol Hung. 2019;67(1):49– 55.
- 19. Priyadharsini JV, Paramasivam A. RNA editors: key regulators of viral response in cancer patients. Epigenomics. 2021;13(3): 165–7.
- 20. Mathivadani V, Smiline AS, Priyadharsini JV. Targeting Epstein-Barr virus nuclear antigen 1 (EBNA-1) with Murrayakoengii bio-compounds: An in-silico approach. Acta Virol. 2020;64(1):93–9.
- 21. Girija As S, Priyadharsini J V, A P. Prevalence of Acb and non-Acb complex in elderly population with urinary tract infection (UTI). Acta Clin Belg. 2021;76(2): 106–12.
- Anchana SR, Girija SAS, Gunasekaran S, Priyadharsini VJ. Detection of csgA gene in carbapenem-resistant Acinetobacter baumannii strains and targeting with Ocimum sanctum biocompounds. Iran J Basic Med Sci. 2021;24(5):690–8.
- 23. Girija ASS, Shoba G, Priyadharsini JV. Accessing the T-Cell and B-Cell immunodominant peptides from *A. baumannii* biofilm associated protein (bap) as vaccine candidates: A computational approach. Int J Pept Res Ther. 2021;27(1): 37–45.
- 24. Arvind P TR, Jain RK. Skeletally anchored forsus fatigue resistant device for correction of Class II malocclusions-A systematic review and meta-analysis. OrthodCraniofac Res. 2021;24(1):52–61.
- Venugopal A, Vaid N, Bowman SJ. Outstanding, yet redundant? After all, you may be another Choluteca Bridge! Semin Orthod. 2021;27(1):53–6.

- Ramadurai N, Gurunathan D, Samuel AV, Subramanian E, Rodrigues SJL. Effectiveness of 2% Articaine as an anesthetic agent in children: Randomized controlled trial. Clin Oral Investig. 2019; 23(9):3543–50.
- Varghese SS, Ramesh A, Veeraiyan DN. Blended module-based teaching in biostatistics and research methodology: A retrospective study with postgraduate dental students. J Dent Educ. 2019;83(4): 445–50.
- 28. Mathew MG, Samuel SR, Soni AJ, Roopa KB. Evaluation of adhesion Streptococcus mutans, plaque accumulation on zirconia and stainless steel crowns, and surrounding gingival inflammation in primary molars: randomized controlled trial [Internet]. Vol. 24, Clinical Oral Investigations. 2020; 3275-80. Available:http://dx.doi.org/10.1007/s00784-
 - Available:http://dx.doi.org/10.1007/s00784-020-03204-9
- 29. Bernardi LA, Ghant MS, Andrade C, Recht H, Marsh EE. The association between subjective assessment of menstrual bleeding and measures of iron deficiency anemia in premenopausal African-American women: A cross-sectional study [Internet]. Vol. 16, BMC Women's Health; 2016.
 - Available:http://dx.doi.org/10.1186/s12905-016-0329-z
- 30. Alvarez-Uria G, Naik PK, Midde M, Yalla PS, Pakam R. Prevalence and severity of anaemia stratified by age and gender in Rural India [Internet]. 2014, Anemia. 2014; 1–5.
 - Available:http://dx.doi.org/10.1155/2014/17 6182
- 31. Hannah R, Ramani P, Brundha MP, Sherlin HJ, Ranjith G, Ramasubramanian A, et al. Liquid paraffin as a rehydrant for air dried buccal smear. Research Journal of Pharmacy and Technology. 2019;12(3): 1197–200.
- 32. Harsha L, Brundha MP. Prevalence of dental developmental anomalies among men and women and its psychological effect in a given population. Journal of Pharmaceutical Sciences and Research; Cuddalore. 2017;9(6):869–73.
- Ahmad MS, Farooq H, Maham SN, Qayyum Z, Waheed A, Nasir W. Frequency of anemia and iron deficiency among children starting first year of school

- life and their association with weight and height [Internet]. Anemia. 2018:2018:1-5. Available: http://dx.doi.org/10.1155/2018/89 06258
- 34. GB. A study to assess the effectiveness of honey dates amla mix on biochemical markers among adolescent girls with Iron deficiency anaemia [Internet]. Vol. 11, International Journal of Research in Pharmaceutical Sciences. 2020:2288-93.
 - Available:http://dx.doi.org/10.26452/ijrps.v1 1i2.2194
- Jk D, Devi JK, Jainvanitha, Dharaj F, 35. Vasantha S. An experimental study to assess the effectiveness of fresh amla juice with elemental iron versus elemental iron supplementation on anemia among adolescent girls in selected school at Chennai [Internet]. International Journal of Research in Pharmaceutical Sciences. 2019:10:1259-65. Available:http://dx.doi.org/10.26452/ijrps.v1
 - 0i2.418 Kumar S, RS MA. A Study to Evaluate the
- 36. effectiveness of amla juice with elemental iron among adolescent girls on iron deficiency Anemia in Government School,

- Puthur, Madurai, International Journal of Obstetrics. Perinatal and Neonatal Nursing. 2019:5(1):3-13.
- 37. Kapoor MP, Suzuki K, Derek T, Ozeki M, Okubo T. Clinical evaluation of Emblica Officinalis Gatertn (Amla) in healthy human subjects: Health benefits and safety results from а randomized, double-blind, placebo-controlled crossover [Internet]. Vol. 17, Contemporary Clinical Trials Communications. 2020;100499.
 - Available:http://dx.doi.org/10.1016/j.conctc. 2019.100499
- 38. Zafar TA, Allafi AR, Alkandari D, Al-Othman A. Rheological characteristics of wheat-chickpea composite flour doughs and effect of Amla powder (Phyllanthus emblica L.) addition on the functional properties of bread [Internet]. Food Science and Technology International. 2020;108201322095006. Available:http://dx.doi.org/10.1177/108201 3220950068
- Layeeq S, Thakar AB. Clinical efficacy of 39. AmalakiRasayana in the management of Pandu (Iron deficiency anemia). Ayu. 2015;36(3):290-7.

© 2021 Kamalli et al.; This is an Open Access article distributed under the terms of the Creative Commons Attribution License (http://creativecommons.org/licenses/by/4.0), which permits unrestricted use, distribution, and reproduction in any medium, provided the original work is properly cited.

> Peer-review history: The peer review history for this paper can be accessed here: https://www.sdiarticle5.com/review-history/80516